### Service Parts for CUBE-iT® Wall-Mount Cabinet

#### **SERVICE PARTS:**

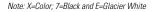
This document lists service parts for the CUBE-iT® Wall-Mount Cabinet only. Service parts include mounting rails, doors, fan kits and replacement fan filters.

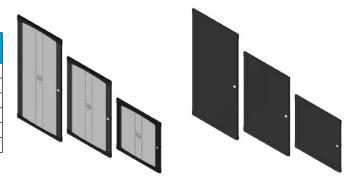
To identify the correct size component, locate the product part number on the label on the bottom front corner of the cabinet frame, or take overall measurements of the cabinet frame. Please contact CPI Technical Support at 800-834-4969 or techsupport@chatsworth.com for assistance.

### Front Door Assembly for CUBE-iT Wall-Mount Cabinet

• Replacement Doors

Part Number	Dimensions	Door Style	Shipping Weight lb (kg)
40950-X24	24"H x 24"W (610 mm x 610 mm)	Tempered Glass	12 (5.5)
40950-X36	36"H x 24"W (910 mm x 610 mm)	Tempered Glass	17 (7.7)
40950-X48	48"H x 24"W (1220 mm x 610 mm)	Tempered Glass	22 (10)
40960-X24	24"H x 24"W (610 mm x 610 mm)	Solid	12 (5.5)
40960-X36	36"H x 24"W (910 mm x 610 mm)	Solid	17 (7.7)
40960-X48	48"H x 24"W (1220 mm x 610 mm)	Solid	22 (10)






## Equipment Mounting Rail Kit for CUBE-iT Wall-Mount Cabinet

- Use with equipment that needs front and rear support
- Sold in pairs
- · Aluminum material

Part Number	Description	Shipping Weight Ib (kg)	
12787-524	12U; For 24"H (610 mm) cabinet	4 (1.8)	
12787-536	19U; For 36"H (910 mm) cabinet	6 (2.7)	
12787-548	26U; For 48"H (1220 mm) cabinet	8 (3.6)	



# Standard Fan and Filter Kit for CUBE-iT Wall-Mount Cabinet

- Pressurizes interior of the cabinet, forcing warm air out of open vents
- Assembly Includes 1 fan, 1 filter, and 1 vent cover
- Noise Level: 39 dB (measured at 3' (1 m) distance)
- Airflow: 115 CFM (170 CMH)
- 50/60 Hz;
- 6'L (1.8 m) NEMA 5-15P/6-15P Power Cord

Part Number	Description	Shipping Weight Ib (kg)	
40972-001	115 Volt, 5-15P power cord	2 (0.8)	
40972-002	230 Volt, 6-15P Power cord	2 (0.8)	

# Low-Decibel Dual-Fan and Filter Kit for CUBE-iT Wall-Mount Cabinet

- Pressurizes interior of the cabinet, forcing warm air out of open vents
- Assembly includes 2 fans and 2 filters
- Noise Level: 31 dB (measured at 3' (1 m) distance)
- Recommended placement on bottom right and left sides of the cabinet
- Airflow: 120 CFM (204 CMH)
- 50/16 Hz
- 6'L (1.8 m) NEMA 5-15P/6-15P Power Cord

Part Number	Description	Shipping Weight Ib (kg)	
40975-001	115 Volt, 5-15P power cord	4 (1.8)	
40975-002	230 Volt, 6-15P Power cord	4 (1.8)	



### Replacement Filter Kit for CUBE-iT Wall-Mount Cabinet

• Compatible with Low-Decibel Dual-Fan and Standard Fan kits

Part Number	Description	Shipping Weight Ib (kg)
40973-001	Pack of 5	2 (0.9)



Global	Λ	labi	1144
	AVAL		$\mathbf{H}\mathbf{H}\mathbf{V}$

 US & Canada
 Europe

 Simi Valley, CA
 Buckinghamshire, UK

 800-834-4969
 +44-1628-524-834

 Canada
 Toronto, Ontario, Canada

 +905-850-7770
 +905-850-7770

Middle East & Africa Dubai, UAE +971-4-2602125

Doha, Qatar +974-4-267422 Latin America +52-55-5203-7525 Toll Free within Mexico 800-201-7592 chatsworth com co

Asia Pacific +86 21 6880-0266 chatsworth.com.cr

